

HILTON HEAD PLANTATION PROPERTY OWNERS' ASSOCIATION 2024 RESIDENT OPINION QUESTIONNAIRE RESULTS

Questions or comments pertaining to this document can be directed to board@hhppoa.org

DEAR HILTON HEAD PLANTATION RESIDENTS,

We are excited to present to you the results of our recent community survey, and we extend our heartfelt thanks to each one of you who took the time to participate. Your invaluable feedback has provided us with crucial insights into what matters most to our community, guiding us towards better serving your needs and aspirations.

In every response received, we see a reflection of your commitment to making our community a better place. Your voices have illuminated paths for improvement, highlighted strengths we can build upon, and revealed areas where we can direct our efforts for positive change.

This survey was more than just a collection of data; it was a collaborative effort that underscores the power of community involvement. Your input has not only shaped this report but has laid the foundation for future initiatives that will directly benefit our collective well-being.

As you review the findings, we encourage you to recognize the significance of your contributions. Each opinion shared represents a piece of a larger puzzle—a testament to the diversity and strength of our community. Together, we can embrace the outcomes of this survey and harness its insights to propel us towards a future that aligns with our shared values and aspirations.

With gratitude, The HHP Board and Communications Committee

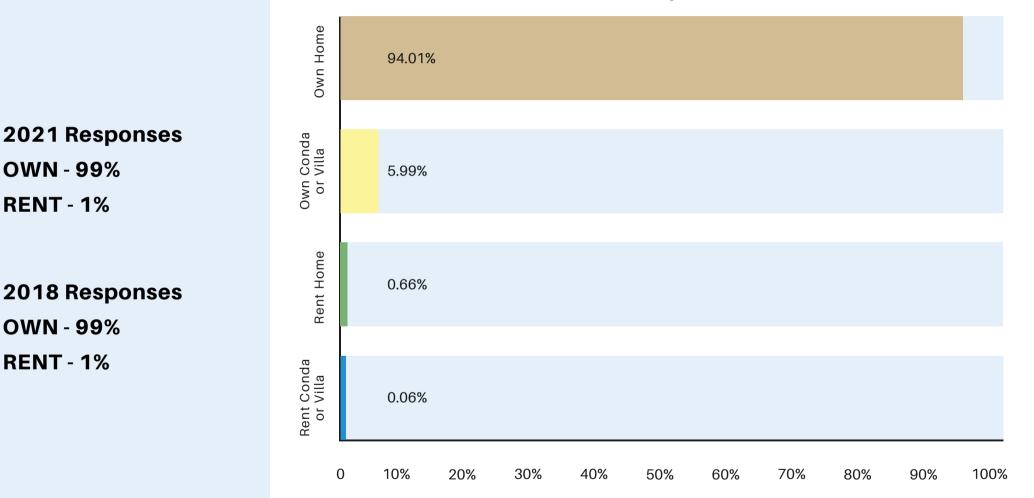
QUESTION 1 Do you own or rent a home or villa?

OWN - 99%

RENT - 1%

OWN - 99%

RENT - 1%



2024 Responses

QUESTION 2 How long (in years) have you owned or rented?

2021 Responses <1 year 10% 1 to 3 years 20% 4 to 9 years 28% 10+ years 42%

2018 Responses <1year 9% 1 to 3 years 17% 4 to 9 years 28% 10+ years 46%

Less than 1 y	ear		2024	Respo	nses				
06.40%									
1 to 3 years									
17.94%									
4 to 9 years									
32.66%	, ,								
10 or more y	ears								
43.00%	5								
0 10%	20%	30%	40%	50%	60%	70%	80%	90%	100

2024 Responses

QUESTION 3 I anticipate living in HHP for at least the next 5 years.

2021 Responses

YES - 96%

NO - 4%

2018 Responses YES - 95%

NO - 5%

Strongly Agree	2	2024 Respo	onses			
71.88%						
Agree						
21.21%						
Neutral						
5.17%						
Disagree						
0.84%						
Strongly Disagree						
0.90%						
0 10% 20%	30% 4	40% 50%	60% 70	% 80%	90% 1	00%

QUESTION 4a Females in Household by Age Group

2021 R	esponses
--------	----------

<10 years	3%
11 to 20 years	4%
21 to 30 years	2%
31 to 50 years	8%
51 to 65 years	28%
66 to 75 years	36%
75+ years	19%

<10 years	3%
11 to 20 years	4%
21 to 30 years	2%
31 to 50 years	7%
51 to 65 years	29%
66 to 75 years	37%
75+ years	18%

<10	years		2024	Respo	nses				
	2% - 41 PERS	ONS							
11 t	o 20 years								
	3% - 51 PERS	ONS							
21 t	o 30 years								
	3 % - 52 PERS	SONS							
31 t	o 50 years								
	6% - 109 PER	SONS							
51 t	o 65 years	_							
	29% - 514 PE	RS <mark>ONS</mark>							
66 t	o 74 years	_							
	35% - 608 PE	RSONS							
75+	years								
	22% - 377 PE	RSONS							
0	10% 20%	30%	40%	50%	60%	70%	80%	90%	100%

2021 Decoopee

QUESTION 4b Males in Household by Age Group

2021 Response	S
<10 years	3%
11 to 20 years	5%
21 to 30 years	3%
31 to 50 years	7%
51 to 65 years	22%
66 to 75 years	34%
75+ years	26%

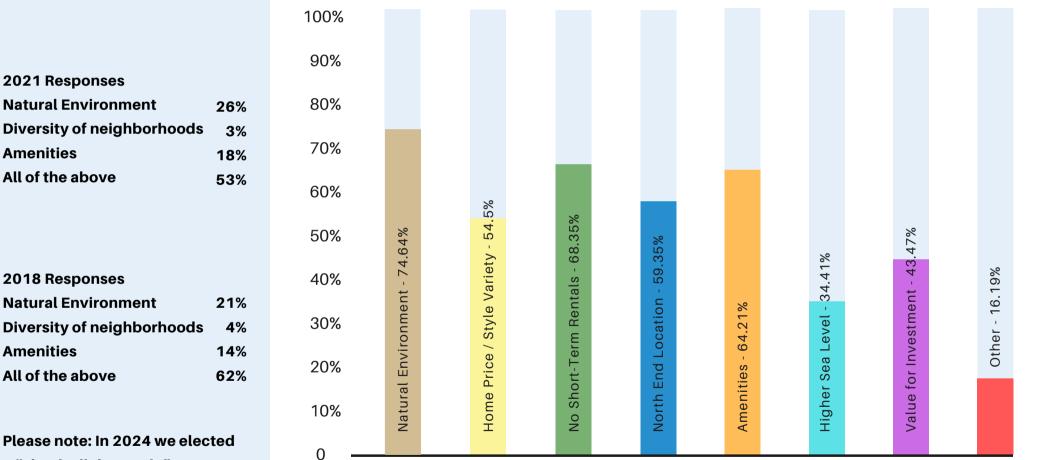
<10 years	3%
11 to 20 years	4%
21 to 30 years	2%
31 to 50 years	7%
51 to 65 years	22%
66 to 75 years	38%
75+ years	24%

<10 years		2024	Respon	ISES				
2% - 38 PE	ERSONS							
11 to 20 years								
3% - 55 Pl	ERSONS							
21 to 30 years								
2 % - 34 P	ERSONS							
31 to 50 years								
6% - 103 F	PERSONS							
51 to 65 years								
26% - 411	I PERSONS							
66 to 74 years								
33% - 608	B PERSONS							
75+ years								
28% - 454	PERSONS							
0 10% 20'	% 30%	40%	50%	60%	70%	80%	90%	100%

QUESTION 5 What attracted you to HHP? (check all that apply)

Amenities

Amenities



2024 Responses

Please note: In 2024 we elected a "check all that reply" response which results in a different perspective in percentages. 2018 and 2021 had fewer selections and a "pick one" format.

QUESTION 6

2021 Responses

>1%

1%

2%

2%

1%

3%

3%

2%

1%

2%

3%

1 month

2 months

3 months

4 months

5 months

6 months

7 months

8 months

9 months

10 months

11 months

12 months 80%

How many months of the year do you actively reside in HHP?

		100%												
		90%												
2018 Respo	onses	80%												
1 month	1%													
2 months	2%	70%												
3 months	1%													
4 months	2%	60%												
5 months	2%	50%												
6 months	4%	50%												
7 months	2%	40%												
8 months	1%													%
9 months	2%	30%	%	.18%	.74%	18%	2%	1%	4%	.81%	.49%	1.74%	0.93%	1.51%
10 months	3%		0.44%	.1	1.7	1.1	2.1	3.6	2.2	1.8	1.4		- 0.	ο ,
11 months	4%	20%		- sh	- sų	- sų	- sy	- su	- sh	hs -	- sy	iths	iths	iths
12 months	76%	10%	month	2 months	months	t months	5 months	6 months	months	months	9 months	0 months	1 months	2 months
		0	-	2	с С	4	(7)	Ģ	7	00	0	-	-	<u>_</u>
		0												

2024 Responses

QUESTION 7

What is the employment status of household members 18 years and older.

2021 Responses	
Employed full-time	31%
Employed part-time	21%
Retired	48 %

2018 Responses	
Employed full-time	28 %
Employed part-time	22%
Retired	50%

Please note: In 2024 a 4th option of "work from home" was added due to the post-pandemic rising population of that status.

Employed ful	l-time		2024	4 Respo	nses				
		24.75%							
Employed pa	rt-time								
		17.41%							
Retired									
		41.72%							
Work from ho	ome								
		16.12%							
0 10%	20%	30%	40%	50%	60%	70%	80%	90%	100%

QUESTION 8 I visit the HHP website:

2021 Responses

Once per week	12%
Once per month	23%
Once every 1-6 months	43%
Less than once every 6	22%
months	

2018 Responses

Once per week	7%
Once per month	66%
Once every 1-6 months	16%
Less than once every 6	11%
months	

0	nce per w	eek		2024	Respo	nses				
		12.21%								
0	nce per m	onth								
		38.75%								
0	nce every	1-6 month	s							
		32.41%								
L	ess than o	nce every '	1-6 month	S						
		16.63%								
0	10%	20%	30%	40%	50%	60%	70%	80%	90%	100%

QUESTION 9 Rank 1-6, with 1 being the highest, your reasons for using the HHP website.

2021 Responses

Guest Passes	60%
Classified Ads	4%
Docs & Forms	11%
Resident Directory	3%
Plantation Events	14%
Digital Plantation	8 %
Living	

2018 Responses

Guest Passes	64%
Classified Ads	3%
Docs & Forms	8 %
Resident Directory	3%
Plantation Events	15%
Digital Plantation	7%
Living	

Please note: In 2024 the defunct Resident Directory was removed and Urgent/Storm Info was added.

Guest Passes	2024 Responses		
62.90%			
Classified Ads		-	
02.86%			
Docs and Forms			
08.20%			
Urgent / Storm Info			
10.59%			
Plantation Events			
09.17%			
Digital Plantation Living			
06.28%			
0 10% 20% 30%	40% 50% 60%	70% 80%	90% 100%

2024 Responses

QUESTION 10 I value Whooping Crane and Cypress Conservancies.

2021 Responses

YES - 90%

NO - 10%

2018 Responses YES - 89% NO - 11%

Strongly Agree	202	4 Responses				
43.83%						
Agree						
34.44%						
Neutral						
20.28%						
Disagree						
00.67%						
Strongly Disagre	e					
00.79%						
0 10% 20%	% 30% 40%	50% 60%	70%	80%	90%	100%

QUESTION 11 HHP expenditures are well-managed.

2021 Responses

YES - 97%

NO - 3%

2018 Responses

YES - 97% NO - 3%

Please note: In the 2024 survey, the formatting of this question was changed from a yes / no question to a tiered response that allowed more granularity.

Strongly	Agree		2024	Respo	nses				
	42.46%								
Agree									
	41.66%								
Neutral									
	13.62%								
Disagree)								
	02.08%								
Strongly	Disagree								
	00.18%								
0 10%	20%	30%	40%	50%	60%	70%	80%	90%	1009

.

QUESTION 12 I receive value for the Association dues I pay.

2021 Responses

YES - 97%

NO - 3%

2018 Responses

YES - 96%

NO - 4%

Strongly Agree		2024 Resp	onses				
52.13%							
Agree							
39.94%							
Neutral							
06.65%							
Disagree							
00.98%							
Strongly Disagree							
00.30%							
0 10% 20%	30%	40% 50%	60%	70%	80%	90%	100%

QUESTION 13 Please rank the following POA Communications vehicles in order of importance.

2%
29 %
4%
53%
5%
5%
2%

2018 Responses	
Мар	4%
Plantation Living	38%
Signs at Gate	4%
EMail Notices	46%
Website	4%
Online Res. Dir.	5%

Plantation Living	4		cspon	303				
33.99%								
Website								
04.81%								
Email Notices								
49.81%								
Electronic Signage								
03.73%								
Community Meetings								
02.47%								
Instagram / YouTube								
05.19%								
0 10% 20%	30% 4	40%	50%	60%	70%	80%	90%	100%

2024 Responses

QUESTION 14 I read Plantation Living on a regular basis.

2021 Responses

YES - 95%

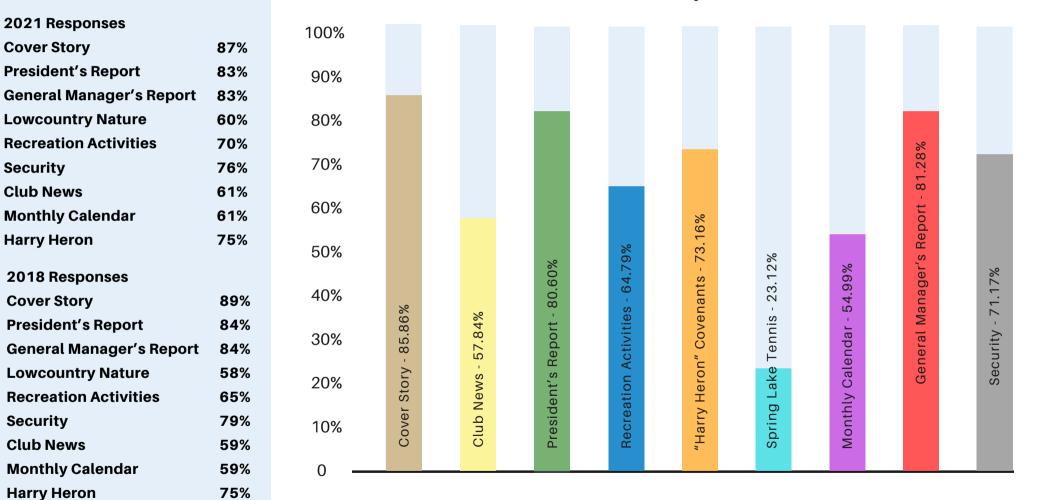
NO - 5%

2018 Responses YES - 95%

NO - 5%

_	Strongly Agree		2024	Respon	ises				
	62.73%								
	Agree								
	30.21%								
	Neutral								
	04.57%								
	Disagree								
	01.71%								
	Strongly Disagree								
	00.79%								
0	10% 20%	30%	40%	50%	60%	70%	80%	90%	100%

QUESTION 15 What sections of Plantation Living do you read? (check all that apply)



2024 Responses

Please note: In 2018, 2021 and 2024 we elected a "check all that reply" response which results in a different perspective in percentages. These percentages will not add up to 100%.

QUESTION 16

Plantation Living features a monthly article focused on Covenants Issues. If you are familiar with "Harry Heron", do you think the material informs you of the Rules and Regulations?

2021 Responses YES - 85% NO - 4% NOT AWARE - 11%

2018 Responses YES - 83% NO - 3% NOT AWARE - 13%

Yes				2024	Respo	nses				
		85.47%								
No										
		05.27%								
Not /	Aware									
		09.26%								
0	10%	20%	30%	40%	50%	60%	70%	80%	90%	100%

QUESTION 17 The Architectural Review Board's (ARB) decisions protect property values.

2021 Responses

YES - 92%

NO - 8%

2018 Responses YES - 94% NO - 6%

Strongly	Agree		2024	Respo	nses				
	33.05%								
Agree									
	49.79%								
Neutral									
	13.86%								
Disagree									
	02.51%								
Strongly	Disagree								
	00.80%								
0 10%	20%	30%	40%	50%	60%	70%	80%	90%	100%

QUESTION 18

Are the Plantation's Covenants and Rules and Regulations enforced?

2021 Responses Too strict - 16% Just right - 67% Not strict enough - 17%

2018 Responses Too strict - 12% Just right - 69% Not strict enough - 19%

Too stri	ct		2024	Respo	nses				
	08.43	3%							
Just rig	ht								
	72.89	9%							
Not stric	ct enough								
	18.68	3%							
0 10%	6 20%	30%	40%	50%	60%	70%	80%	90%	100%

QUESTION 19 HHP is maintained to an appropriate level. ie: appearance, functionality, lagoon maintenance, etc.

2021 Responses YES - 93% NO - 7%

2018 Responses YES - 92% NO - 8%

Strongly Agree	2024 Responses		
37.83%			
Agree			
48.44%			
Neutral			
08.28%			
Disagree			
04.90%			
Strongly Disagree			
00.55%			
0 10% 20% 309	% 40% 50% 60%	70% 80% 90	% 100%

QUESTION 20 The frequency of the road-resurfacing schedule is adequate.

2021 Responses

YES - 83%

NO - 17%

2018 Responses YES - 86%

NO - 14%

Please note: In the 2024 survey, the formatting of this question was changed from a yes / no question to a tiered response that allowed more granularity.

2024 Responses Strongly Agree 14.36% Agree 52.55% Neutral 23.76% Disagree 07.86% Strongly Disagree 01.47% 0 10% 20% 30% 40% 50% 60% 70% 80% 90% 100%

QUESTION 21 The frequency of the road restriping is adequate.

2021 Responses

YES - 85%

NO - 15%

2018 Responses YES - 88% NO - 12%

Strongly A	lgree		2024	Respo	nses				
		13.69%							
Agree									
		51.81%							
Neutral									
		26.95%							
Disagree									
		06.32%							
Strongly D	Disagree								
		01.23%							
0 10%	20%	30%	40%	50%	60%	70%	80%	90%	100%

QUESTION 22 The frequency of the leisure path resurfacing is adequate.

2021 Responses

YES - 66%

NO - 34%

2018 Responses

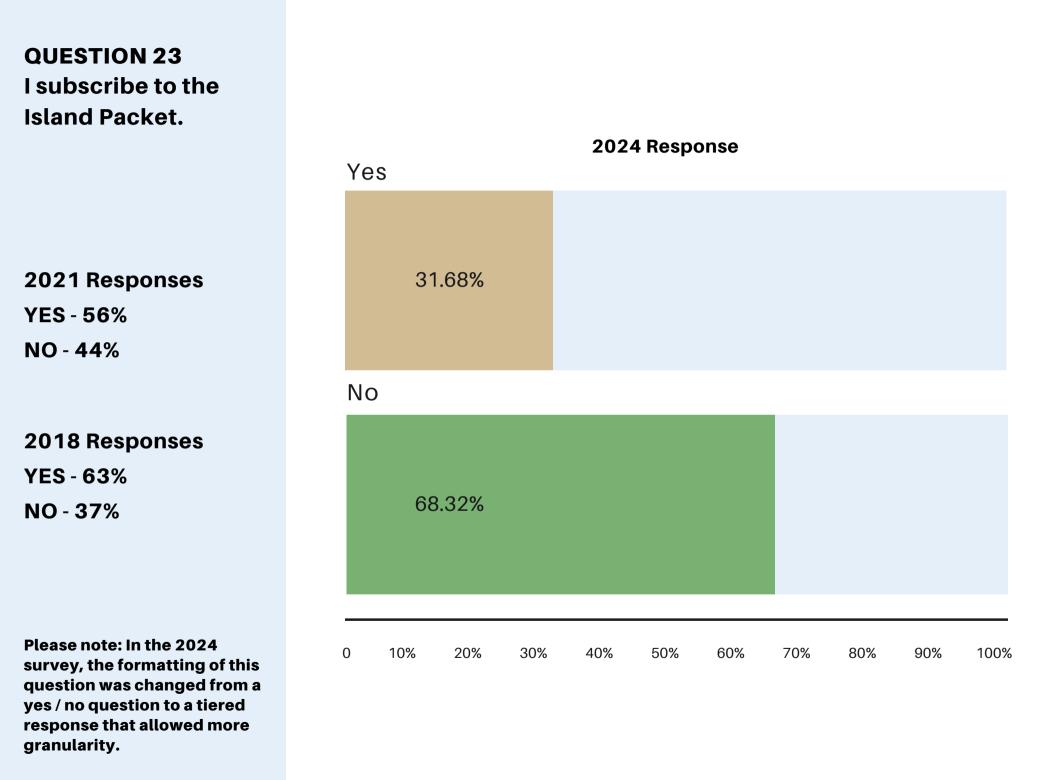
YES - 78%

NO - 22%

Please note: In the 2024 survey, the formatting of this question was changed from a yes / no question to a tiered response that allowed more granularity.

Strongly Agree		2024	Respo	nses				
07.65%								
Agree								
37.68%								
Neutral								
26.24%								
Disagree								
21.77%								
Strongly Disagree								
06.67%								
0 10% 20%	30%	40%	50%	60%	70%	80%	90%	100%

2024 Paspapas



QUESTION 24 The quality of life in Hilton Head Plantation is consistent with my needs and wants.

2021 Responses	
Strongly Agree	58%
Agree	39%
Disagree	3%
Strongly Disagree	>1%

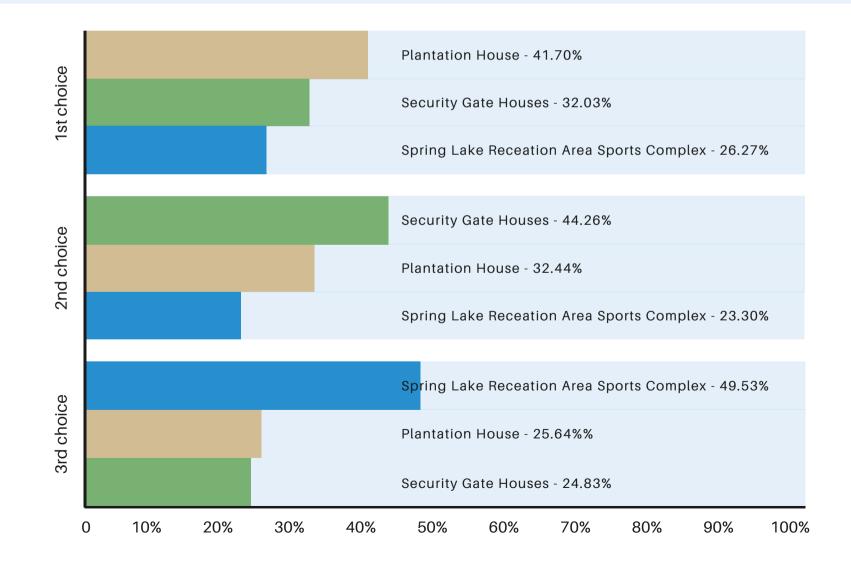
57%
41%
2%
>1%

2024 Responses Strongly Agree 50.90% Agree 43.29% Neutral 04.21% Disagree 01.18% Strongly Disagree 00.43% 10% 20% 30% 40% 50% 60% 70% 80% 90% 100% 0

QUESTION 25		2024 Responses													
Rank only the follo amenities that you importance. Rank with 1 being the hi	use, by 1-12,		SL Swimming Pool	SL Tennis	SL Pavilion	Plantation House	Dolphin Head/Pine Island	Pickleball	Bocce Ball	Ball Fields	Playgrounds	Leisure Paths	Fishing in Lagoons	Basketball	
2021 Responses (1st cho	oice only)														
Leisure Paths	37%	1ST	18%	7%	3%	5%	24%	4%	2%	<1%	<1%	34%	2%	<1%	
DH / Pine Island	27%														
SL Pavillion	2%														
SL Swimming Pool	18%	2ND	17%	2%	6%	9%	33%	3%	3%	1%	2%	23%	1%	<1%	
SL Racquet Club	7%														
Bocce Ball	1%	3RD	19%	2%	11%	15%	20%	3%	2%	2%	6%	16%	2%	2%	
Ball Fields	1%	4TH	14%	2%	20%	17%	12%	4%	3%	3%	9%	10%	4%	1%	
Plantation House	3%		1 170	270	2070	17.70	1270	170	0,0	0,0	070	1070	170	170	
Playgrounds	1%	5TH	12%	4%	19%	20%	7%	4%	4%	4%	10%	9%	4%	3%	
Fishing in Lagoons	3%	OTH	0.0%	50/	1 5 0/	0.0%	4.07	0.0%	4.07	694	1 40/	50/	70/	40/	
		6TH	8%	5%	15%	20%	4%	8%	4%	6%	14%	5%	7%	4%	
2018 Responses (1st cho	oice only)	7TH	4%	10%	12%	10%	2%	10%	8%	13%	12%	3%	8%	8%	
Leisure Paths	31%														
DH / Pine Island	22%	8TH	3%	10%	7%	5%	2%	10%	13%	13%	14%	3%	11%	9%	
SL Pavillion	3%	0711	0%	1 1 0/	F 9/	F.0/	0.0/	1.09/	1 40/	169/	110/	0.97	110/	110/	
SL Swimming Pool	25%	9TH	2%	11%	5%	5%	2%	10%	14%	16%	11%	2%	11%	11%	
SL Racquet Club	7%	10TH	3%	10%	4%	3%	2%	9%	15%	21%	8%	2%	12%	11%	
Bocce Ball	2%		070	1070	.,,,	0,10	270	070			0,0	270	1270		
Ball Fields	1% =~	11TH	4%	11%	4%	1%	2%	13%	14%	10%	5%	3%	14%	19%	
Plantation House	5%														
Playgrounds	1%	12TH	4%	19%	<1%	2%	3%	15%	8%	26%	4%	2%	16%	22%	
Fishing in Lagoons	3%														

QUESTION 26

The results of the 2021 Resident Opinion Survey designated the Plantation House to be the next Capital Improvement Protect to be considered. Which Capital Improvement Project would you like the Board to consider next for complete facility redesign / upgrade? Rank 1 through 3, with 1 being the top priority. Do not duplicate numbers.

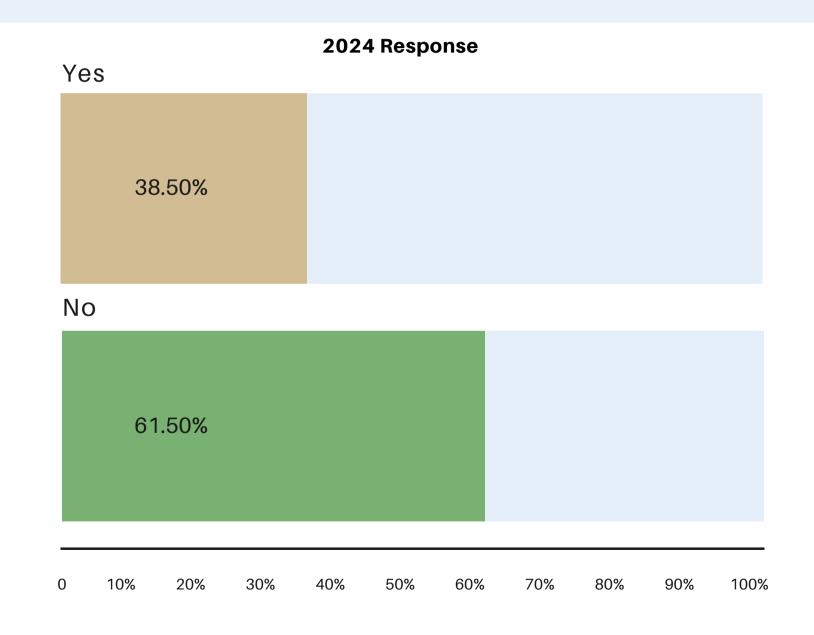


QUESTION 27 Which activities / programs would you like to see HHP offer (or offer more of)? Check all that apply.

Please note: In 2018, 2021 and 2024 we elected a "check all that reply" response which results in a different perspective in percentages. These percentages will not add up to 100%.

Movie Night 25.73% 29% 29% Dinner Dances 12.40% 15% 14% Organized Group Travel 27.23% 10% 11% Kid-Friendly Events 09.62% 13% 11% Themed Bingo Nights 14.97% 15% 11% Trash and Treasure Sale 31.50% 37% 32% Cooking Demonstrations 30.51% 33% 29% Health/Wellness Programs 40.13% 38% 41% Fool Parties 12.40% 15% 15% Off-Plantation Trips 26.44% 21% 22%
Organized Group Travel 27.23% 10% 11% Kid-Friendly Events 09.62% 13% 11% Themed Bingo Nights 14.97% 15% 11% Trash and Treasure Sale 31.50% 37% 32% Cooking Demonstrations 30.51% 33% 29% Health/Wellness Programs 40.13% 38% 41% Pool Parties 12.40% 15% 15% Fitness Classes 36.07% 36% 37%
Kid-Friendly Events09.62%13%11%Themed Bingo Nights14.97%15%11%Trash and Treasure Sale31.50%37%32%Cooking Demonstrations30.51%33%29%Health/Wellness Programs40.13%38%41%Pool Parties12.40%15%15%Fitness Classes36.07%36%37%
Themed Bingo Nights14.97%15%11%Trash and Treasure Sale31.50%37%32%Cooking Demonstrations30.51%33%29%Health/Wellness Programs40.13%38%41%Pool Parties12.40%15%15%Fitness Classes36.07%36%37%
Trash and Treasure Sale 31.50% 37% 32% Cooking Demonstrations 30.51% 33% 29% Health/Wellness Programs 40.13% 38% 41% Pool Parties 12.40% 15% 15% Fitness Classes 36.07% 36% 37%
Cooking Demonstrations 30.51% 33% 29% Health/Wellness Programs 40.13% 38% 41% Pool Parties 12.40% 15% 15% Fitness Classes 36.07% 36% 37%
Health/Wellness Programs40.13%38%41%Pool Parties12.40%15%15%Fitness Classes36.07%36%37%
Pool Parties12.40%15%15%Fitness Classes36.07%36%37%
Fitness Classes 36.07% 36% 37%
Off-Plantation Trips 26.44% 21% 22%
Teen/Tween Events 03.78% 06% 05%
Educational Seminars42.12%43%47%
Theater/Performing Arts32.36%34%34%
Sporting Events 17.39% 16% 16%
Golf Events 18.18% 21% 18%
Concerts 57.23% 64% 61%
Other 11.33% 07% 04%

QUESTION 28 Would you be in favor of permitting HHP motorcycle property owners to ride their motorcycles from the HHP gate to their homes (and vice versa) ONLY?



QUESTION 29

When possible, Security performs courtesy assists and service calls (medical assistance, roadside assistance, critter removal, assisting residents, etc.). I consider these types of services to be important.

2021 Responses

YES - 99%

NO - 1%

2018 Responses YES - 99% NO - 1%

Strong	ly Agree		2024	Respo	onses				
	82.03	%							
Agree									
	16.68	%							
Neutral	l								
	00.80	%							
Disagre	e								
	00.37	%							
Strong	ly Disagree								
	00.12	%							
0 109	% 20%	30%	40%	50%	60%	70%	80%	90%	100%

QUESTION 30 I feel safe in HHP.

2021 Responses

YES - 99%

NO - 1%

2018 Responses YES - 99%

NO - 1%

Please note: In the 2024 survey, the formatting of this question was changed from a yes / no question to a tiered response that allowed more granularity.

	Strongly Agree		202	24 Resp	onses				
	65.26%								
	Agree								
	33.81%								
	Neutral								
	00.93%								
	Disagree								
	00.00%								
	Strongly Disagree)							
	00.00%								
L									
0	0 10% 20%	30%	40%	50%	60%	70%	80%	90%	100%

_ _ _ _

QUESTION 31 Are any of the traffic safety problems in HHP?

2021 Responses	
Distracted Driving	39 %
Speeding	66%
Tailgating	45%
Passing on Yellow	12%
Line	
Running Stop Sign	28%

2018 Responses

Speeding	66%
Tailgating	60%
Passing on Yellow	9 %
Line	
Running Stop Sign	31%

Please note: In 2018, 2021 and 2024 we elected a "check all that reply" response which results in a different perspective in percentages. These percentages will not add up to 100%.

Spe	eding			202	4 Respo	nses				
	64.63	3%								
Tailę	gating									
	44.85	5%								
Dist	racted D	riving								
	42.11	۱%								
Pass	sing on t	he Yellov	w Line							
	09.85	5%								
Run	ning / Ro	olling Sto	op Signs							
	35.19	9%								
0	10%	20%	30%	40%	50%	60%	70%	80%	90%	100%

QUESTION 32

Do you contract with a residential trash collection service?

Yes 35.74% No 64.26% 0 10% 20% 30% 40% 50% 60% 70% 80% 90% 100%

2024 Response

2021 Responses

County Dump	61%
American Pride	27%
Waste Management	4%
Creek Life Waste Sol.	4%
Other	4%

2018 Responses

63%
24%
5%
4%
4%

QUESTION 33 I value Pine Island as an HHP amenity.

2021 Responses

YES - 83%

NO - 17%

2018 Responses

YES - 81%

NO - 19%

Please note: Question wording in 2021 and 2018: Do you support maintaining access to the beach area if the cost doubles.

Stro	ongly Agr	ee		2027	nespe	11303				
	66.67	%								
Agr	ee									
	22.80	%								
Neu	utral									
	09.17	%								
Dis	agree									
	00.74	%								
Stro	ongly Disa	agree								
	00.62	%								
0	10%	20%	30%	40%	50%	60%	70%	80%	90%	100%

2024 Responses

QUESTION 34 Please note, there is no page 34 in the on-line version of the survey.

35.a. Please rank HHPPOA personnel from 1-5 (1-Excellent 2-Good 3-Fair 4-Unsatisfactory 5-Poor O-N/A) with regard to them being: Courteous

Answered: 1,572 Skipped: 112

				•	EXCELLENT 🔻	GOOD 🔻	FAIR 🔻	UNSATISFACTORY -	POOR 🔻	N/A 👻	TOTAL 🔻	WEIGHTED AVERAGE
	•	Activities/Re	creation		57.50% 866	23.17% 349	2.59% 39	0.27% 4	0.20% 3	16.27% 245	1,506	1.36
	•	Administrati Manager	on/Genera	al	46.35% 692	25.92% 387	8.84% 132	2.14% 32	2.75% 41	14.00% 209	1,493	1.71
	•	Architectura Board (ARB)	l Review		35.43% 524	28.67% 424	6.63% 98	1.15% 17	0.74% 11	27.38% 405	1,479	1.67
	•	Board of Dire	ectors		2 7.80% 400	25.92% 373	7.99% 115	1.67% 24	1.81% 26	34.82% 501	1,439	1.83
	•	Communicat	ions		45.88% 673	30.06% 441	4.23% 62	0.82% 12	0.34% 5	18.68% 274	1,467	1.52
	•	Covenants			27.54% 398	29.83% 431	9.13% 132	1.73% 25	0.48% 7	31.28% 452	1,445	1.80
	•	Maintenance	9		40.49% 600	33.81% 501	6.88% 102	1.69% 25	0.88% 13	16.26% 241	1,482	1.67
	•	Reception/D	ecal		53.38% 821	34.20% 526	7.74% 119	0.91% 14	0.72% 11	3.06% 47	1,538	1.57
_	•	Security			62.91% 982	27.93% 436	5.89% 92	1.41% 22	0.90% 14	0.96% 15	1,561	1.48
ties/Recreation n/GM d of Directors munications nants tenance otion Decal		Excellent 53% 59% 44% 45% 60% 41% 53% 54%	Good 26% 31% 42% 42% 36% 44% 39% 33%	Fair 4% 7% 12% 10% 4% 11% 7% 9%	Unsatisfactor 0% 1% 2% 2% 0% 2% 1% 2%	y Poor 0% 1% 1% 1% 0% 1% 1% 2%		2018 Activities/Recreation Admin/GM ARB Board of Directors Communications Covenants Maintenance Reception Decal	6 6 4 5 6 4 5	ellent God 4% 30 6% 27 4% 39 1% 41 2% 34 2% 43 4% 36 2% 32 4% 36 2% 32	% 5% % 5% % 13% % 7% % 3% % 12% % 7%	Unsatisfacto 0% 0% 2% 0% 0% 2% 1% 2%

Poor

1%

1%

2%

1% 0%

2%

1%

3% 1%

35.b. Please rank HHPPOA personnel from 1-5 (1-Excellent 2-Good 3-Fair 4-Unsatisfactory 5-Poor O-N/A) with regard to them being: Responsive

Answered: 1,546 Skipped: 138

				•	EXCELLENT 🔻	GOOD 🔻	FAIR 🔻	UNSATISFACTORY -	POOR 🔻	N/A 👻	TOTAL 🔻	WEIGHTED AVERAGE
	•	Activities/Re	ecreation		49.79% 727	23.63% 345	2.67% 39	0.48% 7	0.21% 3	23.22% 339	1,460	1.41
	•	Administrati Manager	ion/Genera	al	36.59% 532	25.31% 368	9.22% 134	3.30% 48	3.65% 53	21.94% 319	1,454	1.87
	 Architectural Review Board (ARB) 			34.86% 503	24.88% 359	6.51% 94	1.39% 20	0.76% 11	31.60% 456	1,443	1.66	
	•	Board of Dire	ectors		20.94% 295	22.29% 314	8.45% 119	2.63% 37	2.98% 42	42.73% 602	1,409	2.03
	•	Communicat	tions		39.90% 567	27.87% 396	3.80% 54	0.77% 11	0.35% 5	27.30% 388	1,421	1.54
	•	Covenants			23.99% 337	26.05% 366	7.62% 107	1.35% 19	1.28% 18	39.72% 558	1,405	1.84
	•	Maintenance	9		32.11% 463	31.69% 457	9.99% 144	2.84% 41	2.91% 42	20.46% 295	1,442	1.90
	•	Reception/D	ecal		55.83% 838	32.51% 488	5.20% 78	0.60% 9	0.33% 5	5.53% 83	1,501	1.49
	•	Security			67.85% 1,030	23.39% 355	4.28% 65	0.46% 7	0.07% 1	3.95% 60	1,518	1.35
2021 Activities/Recreation Admin/GM ARB Board of Directors Communications Covenants Maintenance Reception Decal Security		Excellent 49% 59% 44% 42% 58% 41% 48% 57% 71%	Good 28% 31% 41% 42% 37% 44% 39% 33% 25%	Fair 3% 7% 12% 10% 4% 11% 9% 7% 3%	5 3% 1% 3% 2% 1%	y Poor 0% 1% 1% 2% 0% 1% 2% 1% 1%		2018 Activities/Recreation Admin/GM ARB Board of Directors Communications Covenants Maintenance Reception Decal Security	6 6 4 5 5 4 4 5	0% 3 2% 2 4% 4 6% 3 8% 3 2% 4 5% 3 6% 3	Fair 6% 4% 9% 6% 0% 12% 4% 7% 66% 4% 11% 11% 8% 11% 44% 7%	Unsatisfactory 1% 1% 3% 1% 0% 4% 3% 1% 1%

Poor

0%

2%

1% 2%

1%

1%

3% 2%

1%

35.c. Please rank HHPPOA personnel from 1-5 (1-Excellent 2-Good 3-Fair 4-Unsatisfactory 5-Poor 0-N/A) with regard to them being: Knowledgeable

Answered: 1,515 Skipped: 169

				•	EXCELLENT *	GOOD 💌	FAIR 🔻	UNSATISFACTORY -	POOR 🔻	N/A 👻	TOTAL 🔻	WEIGHTED AVERAGE
	•	Activities/Re	ecreation		52.40% 754	23.70% 341	2.02% 29	0.35% 5	0.07% 1	21.47% 309	1,439	1.37
	•	Administrati Manager	ion/Genera	al	48.18% 688	23.18% 331	6.16% 88	1.12% 16	1.61% 23	19.75% 282	1,428	1.56
	•	Architectura Board (ARB)			39.29% 556	24.45% 346	5.58% 79	0.71% 10	0.49% 7	29.47% 417	1,415	1.56
	•	 Board of Directors 			27.59% 381	23.61% 326	6.81% 94	1.38% 19	1.67% 23	38.96% 538	1,381	1.79
	•	Communicat	tions	-	42.29% 590	26.38% 368	3.73% 52	0.43% 6	0.29% 4	26.88% 375	1,395	1.50
	•	Covenants		_	29.99% 413	24.47% 337	6.46% 89	1.02% 14	0.65% 9	37.40% 515	1,377	1.69
	✓ Maintenance	-	38.44% 542	30.64% 432	6.38% 90	0.92% 13	0.57% 8	23.05% 325	1,410	1.63		
	•	✓ Reception/Decal		-	58.08% 855	30.43% 448	4.55% 67	0.20% 3	0.34% 5	6.39% 94	1,472	1.44
	•	Security			62.84% 930	27.23% 403	4.19% 62	0.54% 8	0.27% 4	4.93% 73	1,480	1.40
D21 tivities/Recreation lmin/GM B ard of Directors mmunications ovenants aintenance eception Decal curity		Excellent 51% 67% 53% 50% 60% 49% 55% 60% 68%	Good 27% 28% 38% 40% 36% 39% 37% 33% 27%	Fair 2% 3% 7% 8% 4% 9% 7% 5%	0% 1% 1% 0% 2% 5 1% 0%	y Poor 0% 1% 1% 0% 1% 1% 1% 1% 0%		2018 Activities/Recreation Admin/GM ARB Board of Directors Communications Covenants Maintenance Reception Decal Security	6 7 5 5 6 5 5 6	3% 3 3% 2 2% 3 3% 4 0% 3 0% 4 2% 4 1% 3	od Fair 4% 3% 3% 3% 8% 7% 1% 5% 5% 4% 0% 8% 1% 6% 3% 9% 8% 4%	Unsatisfactor 0% 2% 1% 0% 1% 1% 1% 1%

1% 1% 1%

0%

1%

1%

1%

1%

1%

Poor

35.d. Please rank HHPPOA personnel from 1-5 (1-Excellent 2-Good 3-Fair 4-Unsatisfactory 5-Poor O-N/A) with regard to them being: Professional

Skipped: 175 Answered: 1,509

				•	EXCELLENT -	GOOD 👻	FAIR 🔻	UNSATISFACTORY -	POOR 🔻	N/A 👻	TOTAL 🔻	WEIGHTED AVERAGE
	•	Activities/Re	ecreation		56.41% 805	21.02% 300	2.17% 31	0.42% 6	0.21% 3	19.76% 282	1,427	1.34
	•	Administrat Manager	ion/Genera	al	46.55% 662	22.43% 319	7.45% 106	1.90% 27	3.23% 46	18.42% 262	1,422	1.69
	 Architectural Review Board (ARB) 				41.54% 582	22.13% 310	4.50% 63	0.71% 10	0.64% 9	30.48% 427	1,401	1.52
	•	Board of Dir	ectors		31.00% 425	21.23% 291	5.91% 81	1.53% 21	1.97% 27	38.37% 526	1,371	1.74
	•	Communica	tions	_	43.67% 604	26.54% 367	3.11% 43	0.22% 3	0.43% 6	26.03% 360	1,383	1.48
	•	 Covenants 			31.94% 435	21.73% 296	5.80% 79	0.88% 12	0.51% 7	39.13% 533	1,362	1.62
	•	 Maintenance 	42.08% 592	29.21% 411	5.54% 78	1.35% 19	1.00% 14	20.82% 293	1,407	1.61		
	•	✓ Reception/Decal		57.67% 842	30.21% 441	5.75% 84	0.89% 13	0.41% 6	5.07% 74	1,460	1.48	
	•	Security			65.05% 968	24.87% 370	5.65% 84	1.01% 15	0.81% 12	2.62% 39	1,488	1.44
21 vities/Recreation nin/GM and of Directors nmunications enants intenance eption Decal		Excellent 53% 63% 54% 52% 61% 51% 55% 59%	Good 27% 28% 37% 36% 34% 38% 36% 31%	Fair 2% 5% 7% 8% 4% 8% 7% 7%	0% 2% 1% 2% 0% 2% 1%	y Poor 0% 1% 1% 2% 0% 1% 1% 2%		2018 Activities/Recreation Admin/GM ARB Board of Directors Communications Covenants Maintenance Reception Decal	6 7 5 5 6 5 5 5	4% 3 1% 2 3% 3 8% 3 3% 3 2% 3 6% 3	od Fair 3% 3% 4% 4% 6% 8% 5% 5% 2% 4% 8% 7% 7% 6% 2% 8%	Unsatisfacto 0% 1% 2% 1% 0% 2% 1% 2% 1%

Poor

1%

1%

1%

0% 0%

1%

1%

2% 1%